

RJK6015DPK

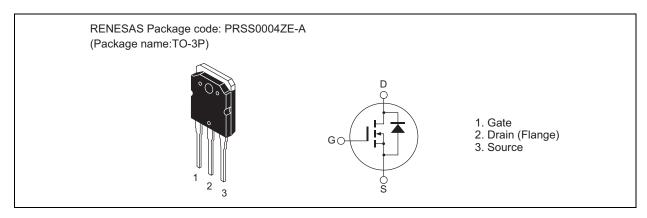
Silicon N Channel MOS FET High Speed Power Switching

REJ03G1536-0200 Rev.2.00 Apr 18, 2007

Features

- Low on-resistance
- Low leakage current
- High speed switching

Outline



Absolute Maximum Ratings

 $(Ta = 25^{\circ}C)$

Item	Symbol	Ratings	Unit
Drain to source voltage	V _{DSS}	600	V
Gate to source voltage	V_{GSS}	±30	V
Drain current	I _D	21	A
Drain peak current	I _{D (pulse)} Note1	63	A
Body-drain diode reverse drain current	I _{DR}	21	A
Body-drain diode reverse drain peak current	I _{DR (pulse)} Note1	63	A
Avalanche current	I _{AP} Note3	6	A
Avalanche energy	E _{AR} Note3	1.9	mJ
Channel dissipation	Pch Note2	150	W
Channel to case thermal impedance	θch-c	0.833	°C/W
Channel temperature	Tch	150	°C
Storage temperature	Tstg	-55 to +150	°C

Notes: 1. PW \leq 10 μ s, duty cycle \leq 1%

- 2. Value at Tc = 25°C
- 3. STch = 25° C, Tch $\leq 150^{\circ}$ C

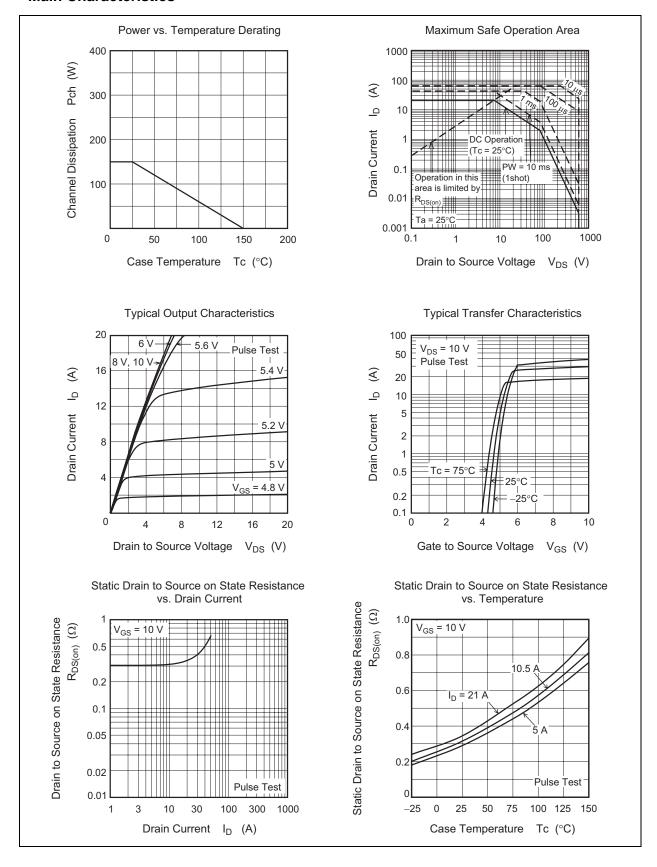
Electrical Characteristics

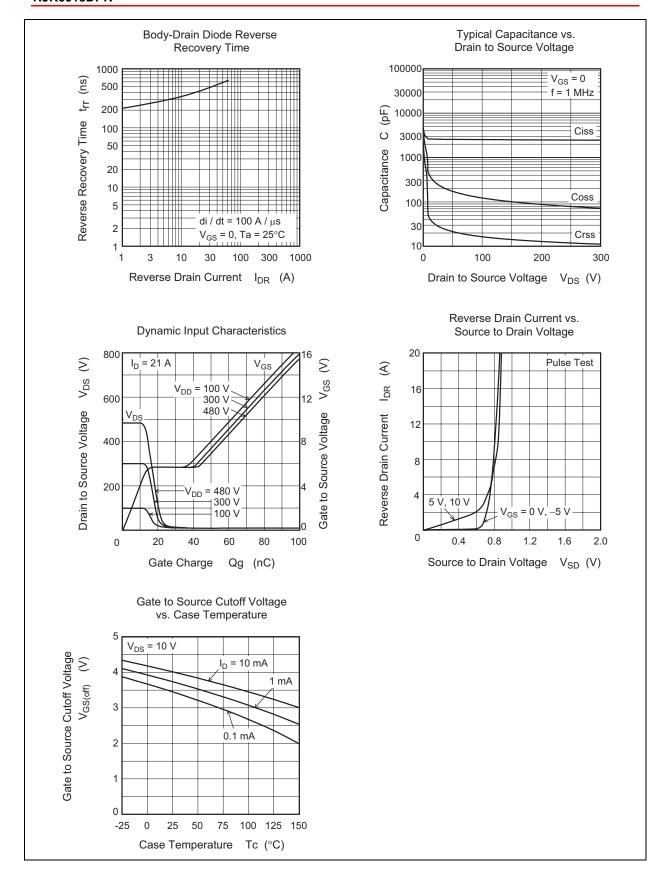
 $(Ta = 25^{\circ}C)$

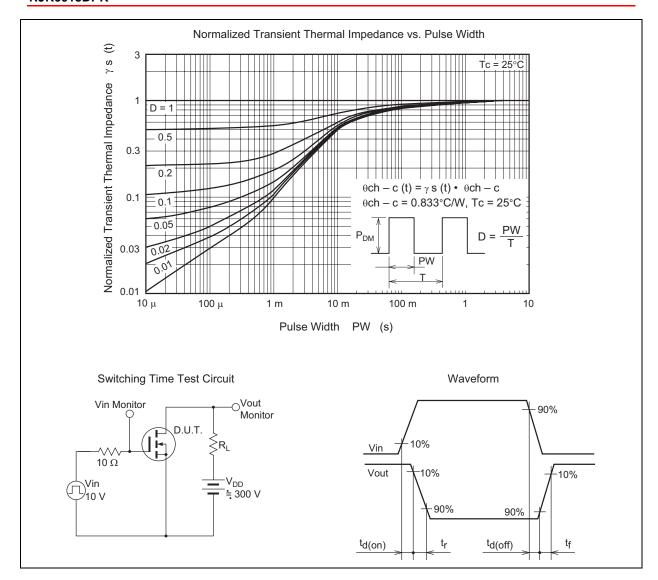
Item	Symbol	Min	Тур	Max	Unit	Test conditions	
Drain to source breakdown voltage	$V_{(BR)DSS}$	600	_	_	V	$I_D = 10 \text{ mA}, V_{GS} = 0$	
Zero gate voltage drain current	I _{DSS}	_	_	1	μΑ	$V_{DS} = 600 \text{ V}, V_{GS} = 0$	
Gate to source leak current	I _{GSS}	_	_	±0.1	μΑ	$V_{GS} = \pm 30 \text{ V}, V_{DS} = 0$	
Gate to source cutoff voltage	$V_{GS(off)}$	3.0	_	4.5	V	$V_{DS} = 10 \text{ V}, I_{D} = 1 \text{ mA}$	
Static drain to source on state resistance	R _{DS(on)}	_	0.315	0.360	Ω	$I_D = 10.5 \text{ A}, V_{GS} = 10 \text{ V}^{\text{Note4}}$	
Input capacitance	Ciss	_	2600	_	pF	V _{DS} = 25 V	
Output capacitance	Coss	_	240	_	pF	$V_{GS} = 0$	
Reverse transfer capacitance	Crss	_	28	_	pF	f = 1 MHz	
Turn-on delay time	t _{d(on)}	_	40	_	ns	I _D = 10.5 A	
Rise time	t _r	_	45	_	ns	$\begin{aligned} V_{GS} &= 10 \text{ V} \\ R_L &= 28.6 \ \Omega \\ Rg &= 10 \ \Omega \end{aligned}$	
Turn-off delay time	t _{d(off)}	_	107	_	ns		
Fall time	t _f	_	40	_	ns		
Total gate charge	Qg	_	67	_	nC	V _{DD} = 480 V	
Gate to source charge	Qgs	_	13	_	nC	V _{GS} = 10 V	
Gate to drain charge	Qgd	_	29	_	nC	I _D = 21 A	
Body-drain diode forward voltage	V_{DF}	_	0.89	1.50	V	$I_F = 21 \text{ A}, V_{GS} = 0^{\text{Note4}}$	
Body-drain diode reverse recovery time	t _{rr}	_	430	_	ns	$I_F = 21 \text{ A}, V_{GS} = 0$ $di_F/dt = 100 \text{ A}/\mu\text{s}$	

Notes: 4. Pulse test

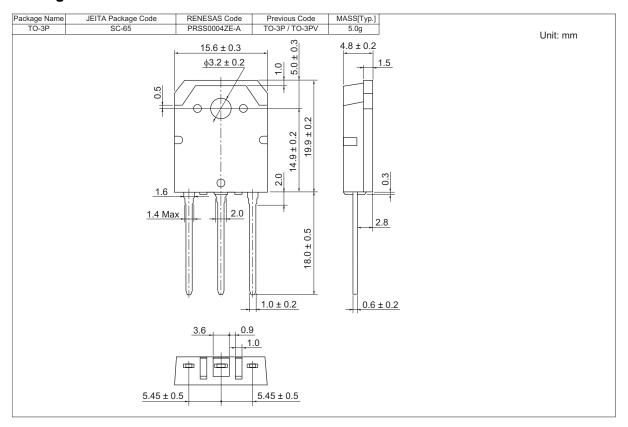
Main Characteristics







Package Dimensions



Ordering Information

Part No.	Quantity	Shipping Container
RJK6015DPK-00-T0	360 pcs	Box (Tube)

Renesas Technology Corp. Sales Strategic Planning Div. Nippon Bldg., 2-6-2, Ohte-machi, Chiyoda-ku, Tokyo 100-0004, Japan

- Renesas Technology Corp. Sales Strategic Planning Div. Nippon Bldg., 2-6-2, Ohte-machi, Chiyoda-ku, Tokyo 100-0004, Japan

 Notes:

 1. This document is provided for reference purposes only so that Penesas customers may select the appropriate Renesas products for their use. Renesas neither makes in the selection of the provided for reference purposes only so that Penesas customers may select the appropriate Renesas products for their use. Renesas neither makes are all the comment of any intellectual property or other rights arising out of the use of any intellectual property rights or any other rights of Renesas or any third party with respect to the information in this document nor grants any license to any intellectual property or other rights arising out of the use of any information in this document, including, but not limited to, product data, diagrams, charts, programs, algorithms, and application circuit examples.

 3. You should not use the products or the technology described in this document for the purpose of military applications such as the development of waspons of mass and included in this document such as product data, diagrams, and regulations, and procedures required by such law and regulations and procedures required by such law and regulations. However, is subject to change without any prior notice. Before purchasing or using any Reneasa products itself in this document, but any prior notice. Before purchasing or using any Reneasa products itself in this document, but any prior notice. Before purchasing or using any Reneasa products itself in this document, but any prior notice. Before purchasing or using any result of errors or omissions in the information in this document.

 3. Vincent and the products of the products of the purchasing or the purchasing products and the products of the pur



RENESAS SALES OFFICES

http://www.renesas.com

Refer to "http://www.renesas.com/en/network" for the latest and detailed information.

Renesas Technology America, Inc.

450 Holger Way, San Jose, CA 95134-1368, U.S.A Tel: <1> (408) 382-7500, Fax: <1> (408) 382-7501

Renesas Technology Europe Limited
Dukes Meadow, Millboard Road, Bourne End, Buckinghamshire, SL8 5FH, U.K.
Tel: <44> (1628) 585-100, Fax: <44> (1628) 585-900

Renesas Technology (Shanghai) Co., Ltd.
Unit 204, 205, AZIACenter, No.1233 Lujiazui Ring Rd, Pudong District, Shanghai, China 200120 Tel: <86> (21) 5877-1818, Fax: <86> (21) 6887-7898

Renesas Technology Hong Kong Ltd.
7th Floor, North Tower, World Finance Centre, Harbour City, 1 Canton Road, Tsimshatsui, Kowloon, Hong Kong Tel: <852> 2265-6688, Fax: <852> 2730-6071

Renesas Technology Taiwan Co., Ltd.10th Floor, No.99, Fushing North Road, Taipei, Taiwan Tel: <886> (2) 2715-2888, Fax: <886> (2) 2713-2999

Renesas Technology Singapore Pte. Ltd. 1 Harbour Front Avenue, #06-10, Keppel Bay Tower, Singapore 098632 Tel: <65> 6213-0200, Fax: <65> 6278-8001

Renesas Technology Korea Co., Ltd. Kukje Center Bldg. 18th Fl., 191, 2-ka, Hangang-ro, Yongsan-ku, Seoul 140-702, Korea Tel: <82> (2) 796-3115, Fax: <82> (2) 796-2145

Renesas Technology Malaysia Sdn. Bhd
Unit 906, Block B, Menara Amcorp, Amcorp Trade Centre, No.18, Jalan Persiaran Barat, 46050 Petaling Jaya, Selangor Darul Ehsan, Malaysia Tel: <603> 7955-9390, Fax: <603> 7955-9510